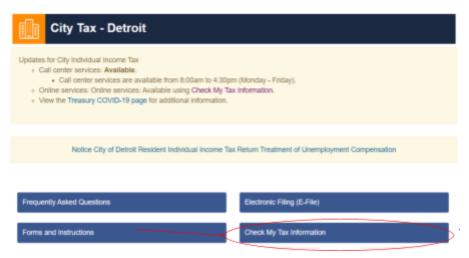
Where's My Refund City of Detroit

1. Google "Where's my Refund Detroit" or type in:"

"https://www.michigan.gov/taxes/0,4676,7-238-73294_73296_73297---,00.html" Select "Check My Tax Information

TAXES / CITY TAX / CITY INDIVIDUAL INCOME TAX



2. Select "Check My Tax Information" again:

TAXES / CITY TAX / CITY INDIVIDUAL INCOME TAX

Check My Tax Information

You can now check the status of your return through Treasury's eServices portal.

You will need the following to access your return status:

- Primary filer's Social Security number
- · Primary filer's last name
- Tax year
- Adjusted Gross Income (AGI) or wages on Detroit tax return
- Filing status appears on Detroit tax return.

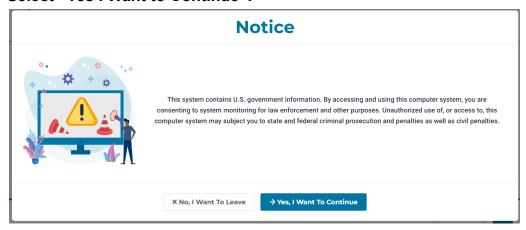
For better and more secure online experience, please use the most recent version of Edge, Chrome, Safari, or Firefox.

The eServices website is not compatible with internet Explorer (IE).

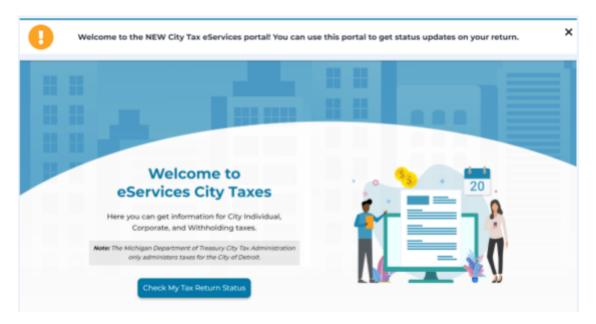
Check My Tax Information

eServices Help Center

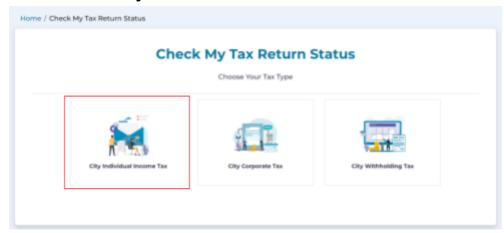
3. Select "Yes I Want to Continue":



4. Select "Check My Tax Return Status"



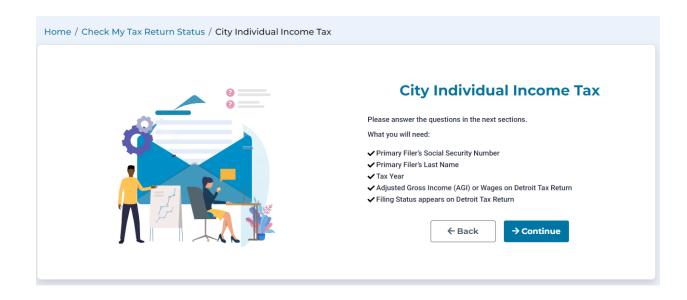
5. Select "City Individual Income Tax"



6. Select "Detroit" (As of now it is the only option) and select "NEXT"



7. Make sure you have all of the required information and select "continue"



8. Enter Filer's "SSN, Last Name" and select Next:



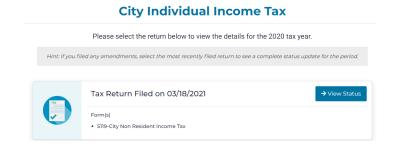
9. Select "Tax Year" and click "NEXT" then enter "AGI or Wages" from the tax year selected *Note: Use wages!*:



10. Select the "Filing status" and "Submit" then select "View Status":



City Individual Income Tax
Last Question!
What is the filing status as it appears on your 2020 City of Detroit Tax Return?
bettok fax ketuin:
Single
Married, filing jointly
Married, filing separately
← Back



11. Review the status of the tax return

